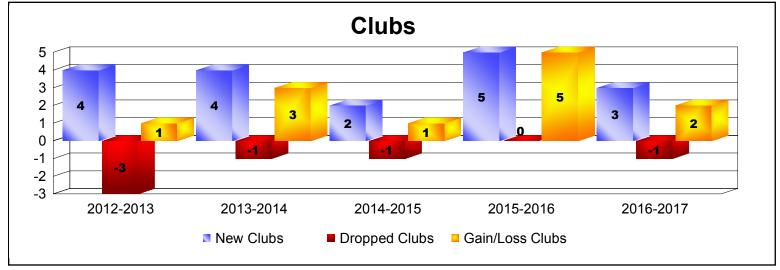
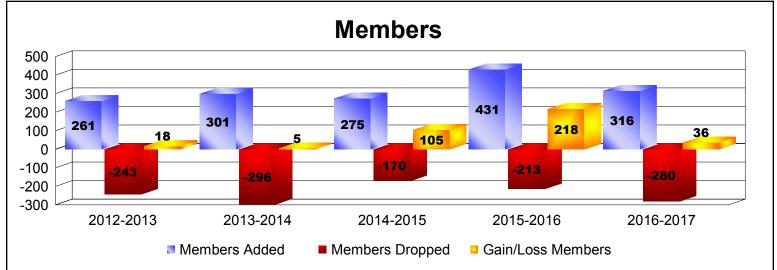
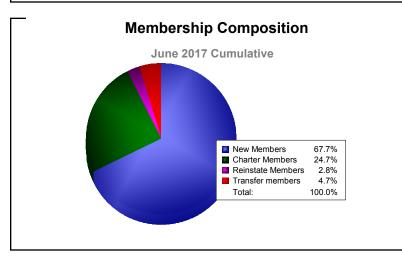
District E 2

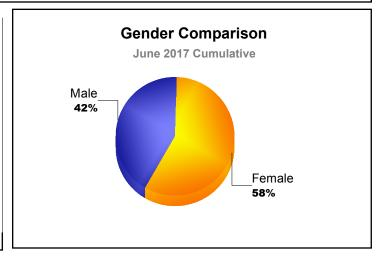
As of June 2017 Cumulative

Year	New Clubs	Dropped Clubs	Gain/ Loss Clubs	New Members	Charter Members	Reinstate Members	Transfer Members	Total Member Added	Total Members Dropped	Gain/ Loss Members
2012-2013	4	-3	1	160	95	3	3	261	-243	18
2013-2014	4	-1	3	112	150	30	9	301	-296	5
2014-2015	2	-1	1	207	53	5	10	275	-170	105
2015-2016	5	0	5	284	126	15	6	431	-213	218
2016-2017	3	-1	2	214	78	9	15	316	-280	36
Average	4	-1	2	195	100	12	9	317	-240	76









MBR0065 Page 1 of 1 7/21/2017 12:48:59PM